


# **TECHNICAL GUIDE**

**ROOF BOARD** 





#### **Product Overview**

#### Nearly 30 Years of DensDeck® Roof Boards – Proven Performance

With billions of square feet installed in a complete range of roofing systems and climate extremes, DensDeck Roof Boards have proven their toughness and versatility. The unique construction has been shown to withstand delamination, deterioration, warping and job site damage far more effectively than paper-faced gypsum board and other conventional roofing products such as wood fiberboard and perlite.

- Provides superior fire protection.
- Resists fire and hail damage.
- Holds up well under normal construction and maintenance foot traffic while stiffening and stabilizing roof decks.
- Easy to install in all types of roof systems.
- Ideal product for direct membrane application.
- Tested within roofing systems for sound isolation.

### DensDeck® Roof Board

**DensDeck**® is designed to address persistent challenges inherent in commercial roofing assemblies: fire resistance, strength and dimensional stability when installed in a properly designed roof assembly. DensDeck is a fiberglass matfaced, noncombustible (as described and tested in accordance with ASTM E136), nonstructural, gypsum core panel.

## Building on our 30-year history of market-driven innovation DensDeck Prime Roof Boards have now been enhanced with EONIC™ Technology, a patented system that delivers advanced moisture performance and mat-to-core bond strength.

With this advancement, DensDeck Prime Roof Boards are now the only roof board with manufacturing specifications that include 5%¹ total water absorption by weight and 1 gram² surface water absorption performance on both sides of the board.³ Also improved is the boards critical mat-to-core bond strength which in independent testing⁴ averaged 23% stronger on the face and 192% stronger on the back when compared to DensDeck Prime Roof Boards before the enhancement.

DensDeck Prime Roof Boards continues to provide a broader compatibility and higher performance with roofing adhesives. Face mat allows adhesives to be applied more uniformly and consistently and results in a stronger bond with the membrane. For fully adhered and self-adhered "peel & stick" roofing systems, as well as hot mopped, cold mastic and torch-applied modified bitumen roofs, DensDeck Prime provides a stronger, more economical installation by reducing the amount of mastic or adhesive, and potentially eliminating the field primer. Consult with membrane manufacturer for actual priming requirements.

1/2" and 5/8" DensDeck Prime Roof Boards are the first and only gypsum roof boards with a limited warranty for up to 90 days of exposure to normal weather conditions when applied **vertically** on parapet walls.\*

\*For complete warranty details, visit www.DensDeck.com.

- <sup>1</sup>Maximum value
- <sup>2</sup>Nominal value

<sup>3</sup>Based on published manufacturing specifications as of December 1, 2017 <sup>4</sup>Comparison based on independent testing conducted by PRI Construction Materials Technologies in October 2017. ½" boards tested in accordance to AST C209.

#### Delispeck, kool poat

## DensDeck® Prime Roof Board

#### **Table of Contents**

Product Overview
Architectural Specifications 3
Standards and Classifications
Fire Resistance
Wind Uplift Resistance 5
Sound Control
Sound Control Illustrations9
Roof System Applications
Physical Properties
Recommendations and Limitations for Use14

#### **Georgia-Pacific Gypsum and Sustainability**

Georgia-Pacific Gypsum's definition of sustainability is meeting the needs of society today without jeopardizing our ability to do so in the future. We are committed to using resources efficiently to provide innovative products and solutions that meet the needs of customers and society, while operating in a manner that is environmentally and socially responsible, and economically sound.



Many of our products contribute to LEED® and other green building codes, standards, or program credits or requirements. To find out more, please refer to the LEED calculator at www.buildgp.com/leedcalc.aspx. For general information on sustainability, visit www.buildgp.com/sustainability.

## **Architectural Specifications**

Georgia-Pacific Gypsum's 3-part guide specifications are downloadable, as rewritable Microsoft® Word documents, in both CSI and ARCOM MasterSpec® formats. Georgia-Pacific Gypsum specifications and 3-D Revit® compatible models can be found at www.apdesignstudio.com, Downloadable specifications are also available online from Building Systems Design, Inc. at www.bsdsoftlink.com, and ARCOM Product Masterspec at www.masterspec.com.

#### **Code Compliance**

DensDeck Roof Boards are manufactured to meet ASTM C1177 and have the following approvals:

- Florida Product Approved
- Miami-Dade County Product Control Approved

#### Standards and Classifications – Fire Resistance

DensDeck® and DensDeck® Prime Roof Boards are excellent fire barriers over combustible and noncombustible roof decks, including steel decks. Roofing specifications for steel deck installations often require a fire barrier as the component applied above the metal to help control and limit the amount of fuel contributed to a fire beneath the roof.

UL Fire Resistance Ratings. 5/8" (15.9 mm) DensDeck® Roof Boards are designated as Type DD by UL LLC and included in assembly designs investigated by UL for hourly fire resistance ratings, 5/8" (15.9 mm) DensDeck Fireguard roof boards may also replace any unclassified 5/8" (15.9 mm) gypsum board in an assembly in the UL Fire Resistance Directory under the prefix "P".

UL 790 Classification. DensDeck and DensDeck Prime Roof Boards have been certified by UL for use as a fire barrier over combustible and noncombustible decks in accordance with the ANSI/UL 790 and ULC S114 test standard. The UL classification includes a comprehensive Class A, B or C rating. This test method and resulting classification measures the external fire resistance of the roof system but does not include an investigation of fire resistance to internal sources directed at the underside of the roof system. For additional information concerning the UL 790 classification for DensDeck Roof Boards, consult the UL certifications directory under categories TGFU (Roofing Systems) and TGFU7 (Roofing Systems Certified for Canada).

UL 1256 Classification. DensDeck and DensDeck Prime Roof Boards have also been certified by UL in roof deck constructions for internal (under deck) fire exposure in accordance with the ANSI/UL 1256 Steiner Tunnel test. The UL listing includes the use of 1/4" DensDeck Roof Boards under foam plastic insulation. For additional information concerning the UL 1256 classification for DensDeck Roof Boards, consult the UL certifications directory under categories TGKX (Roof Deck Constructions), TIAR (Building Units) and TIAR7 (Building Units Certified for Canada).

FM Class 1 Approvals. 1/4" (6.4 mm) DensDeck Roof Boards have passed testing under the FM Calorimeter Standard 4450 (Approval Standard for Class 1 Insulated Steel Deck Roofs) and have been approved by FM for insulated steel deck roofs when installed per FM guidelines. To achieve a Class 1 designation, the assembly must satisfy criteria for fire, wind uplift, foot traffic and hail damage resistance. For more information about FM Approvals and Class 1 assemblies, consult FM or RoofNay® FM's tool for roofing professionals. Please note, however, that the performance of a roof depends on all components used in the roofing assembly and how the components interact.

ASTM C1177. 5/8" (15.9 mm) DensDeck and 5/8" (15.9 mm) DensDeck Prime Roof Boards are manufactured to meet the "Type X" requirements of ASTM C1177 for increased fire resistance beyond regular gypsum board.

Flame Spread and Smoke Development. When tested in accordance with ASTM E84, UL723 and CAN/ULC-S102, DensDeck and DensDeck Prime Roof Boards had Flame Spread O, Smoke Developed O.

Long-term fire protection of roofing systems is a key concern of the design authority, code officials and building owners. DensDeck Roof Boards will contribute to the fire-resistant characteristics of roof assemblies over time.

"When using a low-slope membrane roof system, designers should include in their designs a suitable cover board that is consistent with an appropriate listing or approval from a code-approved testing agency. This recommendation is consistent with the guidelines already contained in The NRCA Roofing and Waterproofing Manual, Fifth Edition. Furthermore, for mechanically attached single ply membrane roof systems, designers of newly-installed roof systems are now recommended to include a noncombustible cover board that is consistent with an appropriate listing or approval from a code-approved testing agency. Examples of noncombustible cover boards include fiberglass mat-faced gypsum boards and gypsum roof boards." (January 2006 NRCA/MRCA Technical Bulletin.)

See: January 2006 NRCA/MRCA Technical Bulletin: Fire Testing of Membrane Roof Systems.



#### Standards and Classifications – Fire Resistance continued

The design assemblies in this guide are presented for illustrative purposes only. It is important that you consult a design professional and the appropriate fire resistance directory or test report for complete assembly information and related information. Georgia-Pacific Gypsum does not provide architectural, engineering or roofing system services. For additional fire safety information concerning Georgia-Pacific Gypsum's products, visit www.buildgp.com/safetyinfo.

#### **UL Classifications**

The following are typical configurations with DensDeck® Roof Boards certified by UL for use as a fire barrier over combustible and noncombustible decks and are for illustration purposes only. Please consult UL for additional information.

#### Typical UL Fire Barrier Board Classification on Noncombustible Decking

A. UL Classified Roof Covering

- B. Min. 1/4" (6.4 mm) DensDeck® Prime Roof Board
- C. UL Classified Insulation
- D. Minimum 1/4" (6.4 mm) DensDeck Roof Board serving as an insulation thermal barrier underlayment and an acceptable code alternative to a thermal barrier.
- E. Classified Steel Deck

#### Typical UL Fire Barrier Board Classification on Combustible Decking\*

A. UL Classified Roof Covering

- B. Min. 1/4" (6.4 mm) DensDeck Prime Roof Board
- C. UL Classified Insulation (optional)
- D. Minimum 1/4" (6.4 mm) DensDeck Roof Board serving as an insulation thermal barrier overlayment with all joints staggered a min. of 6" (152 mm) from the plywood joints.
- E. Classified Wood Deck

\*Note: The UL 790 classification for DensDeck provides that the use of DensDeck roof boards as a barrier board over a combustible deck permits the use of any classified roofing system which would otherwise be limited to use over a noncombustible deck. When used, the insulation must consist of one of the types specified. For additional information, consult the UL certifications directory under category TGFU (Roofing Systems).

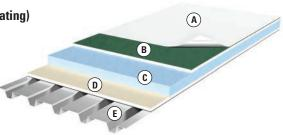
## **FM Approvals**

DensDeck Roof Boards are typically utilized in these constructions as an insulation underlayment. In some assemblies it will be used as an insulation overlayment or cover board (1/4" (6.4 mm), 1/2" (12.7 mm) or 5/8" (15.9 mm)). In other assemblies it will serve both of these roles in the same system.

The following is a typical configuration of a roof deck for a FM Class 1 fire rating and is for illustration purposes only. Please consult FM or RoofNav (https://www.roofnav.com) for additional information.

#### Typical Configuration of DensDeck Roof Boards (Class 1 Fire Rating)

- A. Membrane (various)
- B. Minimum 1/4" (6.4 mm) DensDeck Roof Boards Overlayment
- C. Rigid Foam Insulation
- D. Minimum 1/4" (6.4 mm) DensDeck Roof Boards Underlayment
- E. Metal Deck



(D)

(E)





## System Components, Standards and Classifications – Wind Uplift Resistance **Wind Uplift Information**

Wind uplift resistance of roofing assemblies is achieved by fastening and/or adhering the roofing components to the structural deck. Uplift resistance testing may be conducted by several independent laboratories, in accordance with FM 4470 and ANSI/UL 1897 test procedures. The test results show the tested (not design) pounds per square foot (PSF) uplift resistance which has been achieved.

It is the responsibility of the roofing design authority to comply with code requirements and follow the guidelines in ASCE-7 or FM 1-28 and 1-29 to establish the appropriate design uplift resistance and safety factor. Several factors are considered to determine the design pressure required, including but not limited to, height of the building, ground roughness, exposure and importance factor. Once the design pressure is determined, the roofing assembly which meets this pressure, with the appropriate safety factor, is selected by the design authority.

#### Vertical Pull Resistance Over Structural Concrete Deck

The assemblies listed are a sample of the highest vertical pull values available through FM's RoofNav® utilizing DensDeck® Roof Boards. The test method used was FM 1-52.

Roof System	Attachment to Deck	PSF
Single Ply Fully Adhered	Adhered	915
Multi-Ply Hot Asphalt	Hot Asphalt	825
Multi-Ply Torched	Hot Asphalt	825
Multi-Ply Torch Cap Hot Asphalt Base	Hot Asphalt	840
Multi-Ply Torched	Adhered	810

It is important to note that the vertical pull results are for the entire roof assembly, not just the DensDeck Roof Boards. For a comprehensive list of vertical pull tests and additional information, please visit https://www.roofnav.com. Actual results may vary depending on moisture (see page 15), and other factors. Georgia-Pacific Gypsum makes no representations or warranties concerning the vertical pull or uplift resistance of any roof assembly or system.

The vertical pull test measures the uplift resistance in pounds on a four square foot test area. A 2' x 2' assembly is adhered to a concrete deck and the uplift force is divided by four to get the pounds per square foot uplift resistance.

## Uplift Resistance Pressures Achieved With DensDeck® Through Independent Testing

The following are typical roofing systems with examples of assemblies evaluated by FM, UL or other labs for wind uplift resistance. These systems are presented for illustration only, and the examples of wind uplift resistance are for the entire assembly tested, not just the DensDeck® Roof Boards. Actual results may vary depending on moisture (see page 15), and other factors. Georgia-Pacific Gypsum makes no representations or warranties concerning the vertical pull or uplift resistance of any roof assembly or system.

(Check membrane manufacturers' listing including FM, UL and other accredited labs for thousands of additional uplift assembly ratings with DensDeck products.)

Fastener rates shown are for the field of the roof. Additional fasteners are required for perimeter and corner areas and require either additional designer authority calculations or uplift testing. Unless otherwise noted, all screws used in tests are polymer coated, FM approved, min. 12 gauge steel and plates are 3" (76 mm) diameter corrosion resistant steel. Tests were conducted over 22 gauge steel decks. For fastener requirements in wood or structural concrete decks, refer to FM Global Property Loss Prevention Data Sheet 1-29.

System Type and Description		Wind-Uplift PSF	Product	# of fasteners (4' x 8' board)
Vapor Retarder Substrate		FM 1-90	5/8" (15.9 mm) <b>DensDeck</b>	8
rupor notaruor oubotrato		FM 1-90	5/8" (15.9 mm) DensDeck Prime	8
A. Any Rated Adhered Membrane B. Min. 1/4" (6.4 mm) DensDeck (C. Insulation (optional) D. Vapor Retarder E. Min. 5/8" (15.9 mm) DensDeck Roof Board F. Classified Steel Deck G. Fastener (see chart)			B B B G	



System Type and Description	Wind-Uplift PSF	Product	# of fasteners (4' x 8' board)
Fully Adhered EPDM and Thermoplastic Membranes	FM 1-90	1/4" (6.4 mm) DensDeck Prime	12
· · · · · · · · · · · · · · · · · · ·	FM 1-90	1/2" (12.7 mm) DensDeck Prime	8
A. Single ply Membrane	FM 1-90	5/8" (15.9 mm) DensDeck Prime	8
B. Min. 1/4" (6.4 mm)	FM 1-105	1/4" (6.4 mm) DensDeck Prime	18
DensDeck® Prime Roof Board	FM 1-135	1/2" (12.7 mm) DensDeck Prime	18
C. Insulation D. Min. 1/4" (6.4 mm)	FM 1-150	1/2" (12.7 mm) DensDeck Prime	20
DensDeck Roof (D) (F)	FM 1-180	5/8" (15.9 mm) DensDeck Prime	24
Board (optional)	FM 1-285	1/2" (12.7 mm) DensDeck Prime	32
E. Classified Steel Deck			
F. Fastener (see chart)			

Single ply and EPDM will include both reinforced and nonreinforced.

System Type and Description	Wind-Uplift PSF	Product	# of fasteners (4' x 8' board)
Modified Bitumen/BUR	FM 1-90	1/4" (6.4 mm) DensDeck Prime	8
A. BUR or Mod Bit Membrane	FM 1-90	1/2" (12.7 mm) DensDeck Prime	8
B. Min. 1/4" (6.4 mm)	FM 1-90	5/8" (15.9 mm) DensDeck Prime	8
DensDeck Prime	FM 1-135	1/2" (12.7 mm) DensDeck Prime	20
C. Insulation	FM 1-225	1/2" (12.7 mm) DensDeck Prime	24
D. Min. 1/4"	FM 1-315	1/2" (12.7 mm) DensDeck Prime	32
(6.4 mm)	UL 150 PSF	1/2" (12.7 mm) DensDeck Prime	16
DensDeck Roof Board (optional)	UL 195 PSF	5/8" (15.9 mm) DensDeck Prime	16
E. Classified Steel Deck	UL 240 PSF	5/8" (15.9 mm) DensDeck Prime	20
F. Fastener (see chart)			<del></del>

Modified bitumen without base sheet. Mod Bit is torched or set in hot asphalt. BUR is minimum 3-ply.

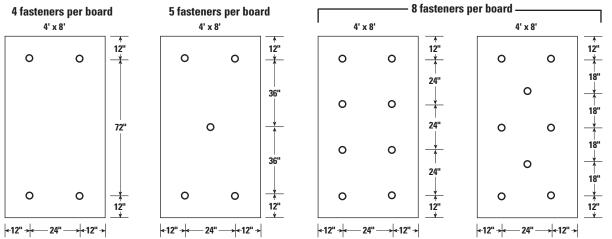
System Type and Description	Wind-Uplift PSF	Product	# of fasteners (4' x 8' board)
EPDM, BUR or Mod Bit with Insulation Adhered with Hot Asphalt	FM 1-60 (EPDM)	1/2" (12.7 mm) or 5/8" (15.9 mm) <b>DensDeck</b> or <b>DensDeck Prime</b>	8
A. EPDM, BUR or Mod Bit Membrane B. Min. 1/4" (6.4 mm) DensDeck Prime (optional) C. Rigid Foam Insulation D. Asphalt Adhesive	fully adhered s	Board (1/2" (12.7 mm) or 5/8" (15 ingle ply membranes FM-rated 60 hed with asphalt adhesive.	
E. Min. 1/2" (12.7 mm) DensDeck Prime	1-90 (BUR or Mod Bit)	1/2" (12.7 mm) or 5/8" (15.9 mm) <b>DensDeck</b> or <b>DensDeck Prime</b>	
Roof Board F. Classified Steel Deck G. Fastener (see chart)	BUR or modified	Board (1/2" (12.7 mm) or 5/8" (15.4 bitumen membranes FM-rated 9 hed with asphalt adhesive.	



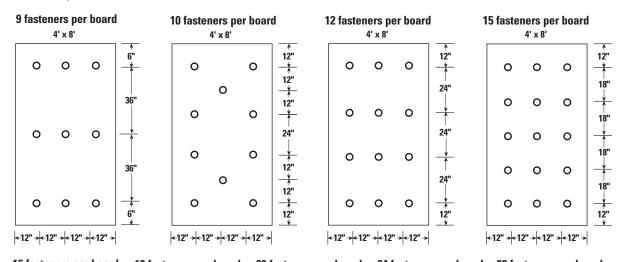
#### Wind continued

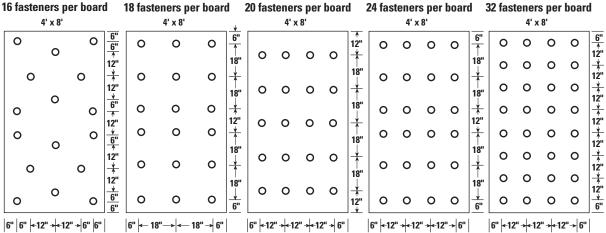
#### **GP Fastener Patterns**

Other patterns are available from system manufacturers or testing agencies.



Note: Preliminary insulation or mechanically attached roof covering requires a minimum of 4 fasteners per 4' x 8' board in FM assemblies.





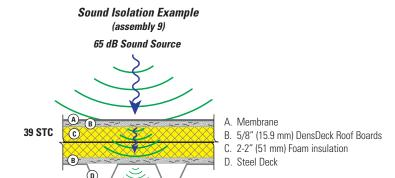


#### Standards and Classifications – Sound Control

To block unwanted entry of sound through a roof assembly, multiple layers of DensDeck® Roof Boards will help efficiently keep outside sound outside. Whether around airports, in urban environments or to keep equipment noise from disrupting the occupants of a building, DensDeck can effectively contribute to sound isolation.

Sound Transmission Class (STC), measured in decibels, is the weighted average of the drop in sound intensity measured in a range of frequencies from 80 to 5,000 Hz across a barrier. The sound level outside is reduced by the STC number and if the result is close to or below the background, interior sound level, it will not be heard or will not be disruptive.

An Outdoor Indoor Transmission Class (OITC) rating is a single number calculated in accordance with standard ASTM E1332 using the Transmission Loss measured at 18 one-third octave bands from 80 Hz to 4000 Hz. The rating is most appropriate for comparing the performance of exterior facade elements including roofs exposed to typical transportation noise sources.



Sound Source	Decibels
Jet take-off, rock concert	120
Chainsaw	110
Lawn mower, truck, tractor	90
Freeway traffic	70
Office (background)	40-50

The following table summarizes results from sound testing conducted on steel deck assemblies with DensDeck Roof Boards. The tests were conducted using a modified version of ASTM E90 and E413, and the results are based on characteristics, properties and performance of materials and systems obtained under controlled test conditions. Actual results may vary.

#### **Sound Testing of Steel Deck Roof Assemblies Tested for STC**

26 dB

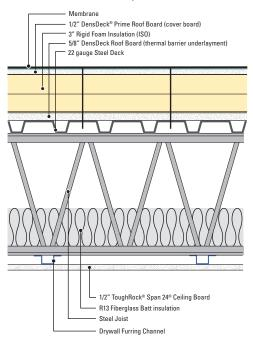
	STC	Underlayment	Insulation	Coverboard	Membrane	System Attachment
1	28	None	6" (152 mm) ISO	None	None	Mechanical
2	28	None	3" (76 mm) ISO	None	None	Mechanical
3	29-30	None	6" (152 mm) XPS (Extruded)	None	None	Mechanical
4	36	5/8" (15.9 mm) DensDeck Roof Board	3" (76 mm) ISO	1/2" (12.7 mm) DensDeck Prime Roof Board	EPDM	Mechanical/EPDM-Adh.
5	36	5/8" (15.9 mm) DensDeck Roof Board	3" (76 mm) ISO	1/4" (6.4 mm) DensDeck Prime Roof Board	EPDM	Mechanical/EPDM-Adh.
6	38	5/8" (15.9 mm) DensDeck Roof Board	3" (76 mm) ISO	1/2" (12.7 mm) DensDeck Prime Roof Board	EPDM	All components adhered
7	38	5/8" (15.9 mm) DensDeck Roof Board	8" (203 mm) ISO	5/8" (15.9 mm) DensDeck Prime Roof Board	None	Mechanical
8	39	5/8" (15.9 mm) DensDeck Roof Board	8" (203 mm) ISO	5/8" (15.9 mm) DensDeck Prime Roof Board	None	All components adhered
9	39	5/8" (15.9 mm) DensDeck Roof Board	4" (101.6 mm) ISO	5/8" (15.9 mm) DensDeck Prime Roof Board	SBS Mod Bit	Mechanical/ Mod Bit-Torched
10	41	5/8" (15.9 mm) DensDeck Roof Board	6" (152 mm) ISO	Two: 5/8" (15.9 mm) DensDeck Roof Board 5/8" (15.9 mm) DensDeck Prime Roof Board	None	Mechanical
11	41	5/8" (15.9 mm) DensDeck Roof Board	6" (152 mm) ISO 1/2" (12.7 mm) HD Fiberboard	One: 5/8" (15.9 mm) DensDeck Prime Roof Board	None	Mechanical
12	41	5/8" (15.9 mm) DensDeck Roof Board	6" (152 mm) XPS (Extruded)	Two: 5/8" (15.9 mm) DensDeck Roof Board 5/8" (15.9 mm) DensDeck Prime Roof Board	None	Mechanical

<sup>\*</sup>See website for more details and assembly drawings.

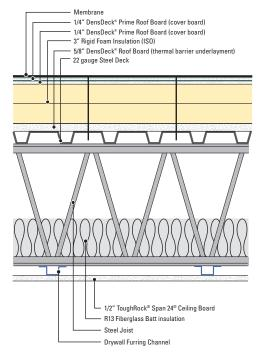


## **Sound Control Illustrations**

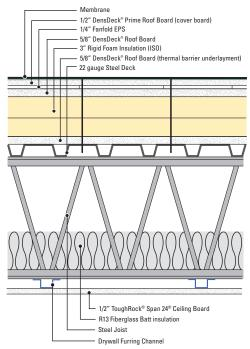
#### STC 56/0ITC 42



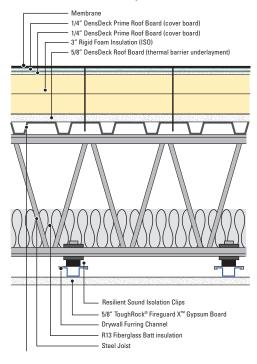
#### **STC 56/0ITC 41**



#### **STC 57/0ITC 43**



#### STC 58/0ITC 43



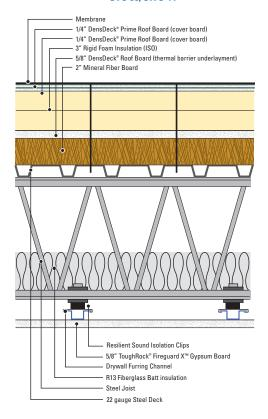
Tests per ASTM E90 and ASTM E413, were conducted in 2011 at Riverbank Acoustical Laboratories. Results are based on characteristics, properties and performance of materials and systems obtained under controlled test conditions. Actual results may vary.

Assemblies are presented for illustration only. It is important that you consult a design professional for assembly information. Georgia-Pacific Gypsum does not provide architectural or engineering services.

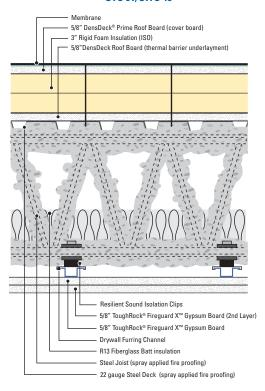


## **Sound Control Illustrations continued**

#### STC 59/0ITC 44



#### **STC 61/OITC 49**



Tests per ASTM E90 and ASTM E413, were conducted in 2011 at Riverbank Acoustical Laboratories. Results are based on characteristics, properties and performance of materials and systems obtained under controlled test conditions. Actual results may vary.

Assemblies are presented for illustration only. It is important that you consult a design professional for assembly information. Georgia-Pacific Gypsum does not provide architectural or engineering services.

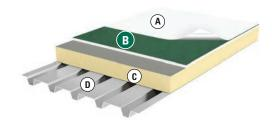


## **Applications**

The following are typical examples of roofing system applications with DensDeck® Roof Boards and are presented for illustration only. Please consult with the designer, system manufacturer or other design authority for use and installation of any application. Georgia-Pacific Gypsum does not provide roofing design services and makes no warranties or representation with respect to any particular system or any components or materials other than DensDeck Roof Boards. It is the responsibility of the system manufacturer or design authority to determine the suitability of DensDeck Roof Boards, or the use of other materials with DensDeck Roof Boards, for any particular application.

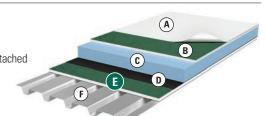
#### Cover Board - DensDeck® Prime preferred for adhered membrane. DensDeck preferred for mechanically attached membrane.

- A. Membrane
- B. Minimum 1/4" (6.4 mm) DensDeck® Roof Boards placed directly below the roofing membrane. In this application the product provides the primary support for the roofing membrane and protects insulation.
- C. Rigid Foam Insulation
- D. Any Structural Deck




#### Substrate for Vapor Barrier - DensDeck Prime preferred.

- B. Minimum 1/4" (6.4 mm) DensDeck Roof Boards fastened to deck. Membrane attached with cold mastics, hot asphalt or adhesives.
- C. Rigid Foam Insulation
- D. Vapor Retarder
- E. Vapor Barrier Substrate
- F. Any structural deck




#### Metal Roof Thermal Barrier - DensDeck Prime preferred.

- A. Standing Seam Metal Roof
- B. Secondary Water Barrier
- C. Minimum 1/4" (6.4 mm) DensDeck Roof Boards provide a thermal barrier in conjunction with a standing-seam metal or tile roofing system while providing support for hail resistance and noise reduction.
- D. Insulation (optional)
- E. Metal Deck



#### **Roof Recover Board – DensDeck Prime preferred for adhered systems.**

- B. Minimum 1/4" (6.4 mm) DensDeck Roof Boards utilized as a roof recover board. Recover boards are placed over the existing membrane surface where they function as a separator and support layer between the old roof and a new roofing membrane.
- C. Existing Roof Assembly
- D. Any Structural Deck

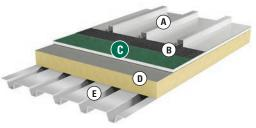


(c)

#### Thermal Barrier - DensDeck® or DensDeck Prime

- A Membrane
- B. Minimum 1/4" (6.4 mm) DensDeck Roof Board
- C. Polystyrene Insulation
- D. Minimum 1/4" (6.4 mm) DensDeck Roof Boards provide a thermal barrier installed directly to metal deck for both expanded and extruded polystyrene insulation.
- E. Metal Deck

The highlighted green circle is intended to call attention to the recommended DensDeck board for that particular application.

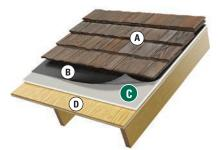




## **Applications** continued

#### **Wood Shake/Shingle Underlayment**

- A. Wood Shake/Shingles
- B. Organic Felt
- C. Minimum 1/4" (6.4 mm) DensDeck Roof Board as a wood shake/shingle underlayment on a combustible deck assembly to achieve a UL Class A fire rating
- D. Combustible Deck



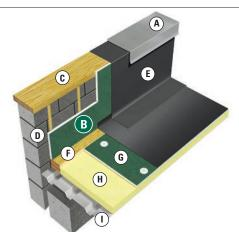
#### Parapet Wall Substrate - DensDeck® Prime Roof Board preferred

- A. Coping
- B. Minimum 1/2" (12.7 mm) DensDeck® Prime Roof Boards\*
- C. Nailer
- D. Concrete Masonry Unit (CMU)
- E. Adhered Flashing Membrane
- F. Nailer
- G. DensDeck or DensDeck Prime Roof Board
- H. Rigid Foam Insulation
- I. Any Structural Deck

\*Fastened 8" o.c.

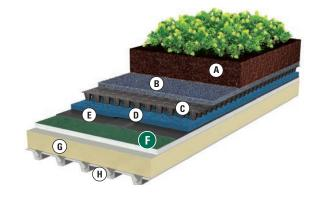
1/2" for 16" metal stud spacing 5/8" for 24" metal stud spacing

5/8" minimum over wood framing, 24" maximum stud spacing




#### Vegetative "Green" Roof

- A. Growing Medium and Plants
- B. Moisture Retention Mat
- C. Drainage Layer
- D. Protection Fabric/Root Barrier
- E. Waterproofing Membrane
- F. Minimum 1/2" (12.7 mm) DensDeck Prime Roof Board
- G. Insulation
- H. Any Structural Deck



#### **Photovoltaic Roofing System**

- A. PV Panels
- B. Roofing Membrane
- C. Minimum 1/4" (6.4 mm) DensDeck Prime Roof Board
- D. Insulation
- E. DensDeck (optional)
- F. Any Structural Deck



The highlighted green circle is intended to call attention to the recommended DensDeck board for that particular application.



## **Physical Properties**

#### DensDeck® Roof Board

Properties	1/4" (6.4 mm)	1/2" (12.7 mm)	5/8" (15.9 mm)
Thickness, nominal	1/4" (6.4 mm) ± 1/16" (1.6 mm)	1/2" (12.7 mm) ± 1/32" (0.8 mm)	5/8" (15.9 mm) ± 1/32" (0.8 mm)
Width, standard	4' (1219 mm) ± 1/8" (3 mm)	4' (1219 mm) ± 1/8" (3 mm)	4' (1219 mm) ± 1/8" (3 mm)
Length, standard	8' (2438 mm) ± 1/4" (6.4 mm)	8' (2438 mm) ± 1/4" (6.4 mm)	8' (2438 mm) ± 1/4" (6.4 mm)
Weight nominal, lbs./sq. ft. (Kg/m²) <sup>7</sup>	1.2 (5.9)	2.0 (9.8)	2.5 (12.2)
Surfacing	Fiberglass mat	Fiberglass mat	Fiberglass mat
Flexural Strength <sup>1</sup> , parallel, lbf. min. (N)	≥40 (178)	≥80 (356)	≥100 (444)
Flute Spanability <sup>2</sup>	2-5/8" (67 mm)	5" (127 mm)	8" (203 mm)
Permeance <sup>3</sup> , Perms (ng/Pa•S•m <sup>2</sup> )	>50 (>2850)	>35 (>1995)	>32 (>1824)
R Value <sup>4</sup> , ft <sup>2</sup> •°F•hr/BTU (m <sup>2</sup> •K/W)	.28	.56	.67
Linear Variation with Change in Temp., in/in/°F (mm/mm/°C)	8.5x10 <sup>-6</sup> (15.3x10 <sup>-6</sup> )	8.5x10 <sup>-6</sup> (15.3x10 <sup>-6</sup> )	8.5x10 <sup>-6</sup> (15.3x10 <sup>-6</sup> )
Linear Variation with Change in Moisture	6.25x10 <sup>-6</sup>	6.25x10 <sup>-6</sup>	6.25x10 <sup>-6</sup>
Water Absorption <sup>5</sup> , % max	10.0	10.0	10.0
Compressive Strength <sup>6</sup> , psi nominal	900	900	900
Surface Water Absorption, grams, nominal <sup>1</sup>	<2.5	<2.5	<2.5
Flame Spread, Smoke Developed (ASTM E84, UL 723, CAN/ULC-S102)	0/0	0/0	0/0
Fire Classification	UL certified FM Approvals See page 4	UL certified FM Approvals See page 4	UL certified FM Approvals See page 4
Bending Radius	5' (1524 mm)	8' (2438 mm)	12' (3658 mm)

#### DensDeck® Prime Roof Board

Properties	1/4" (6.4 mm)	1/2" (12.7 mm)	5/8" (15.9 mm)
Thickness, nominal	1/4" (6.4 mm) ± 1/16" (1.6 mm)	1/2" (12.7 mm) ± 1/32" (0.8 mm)	5/8" (15.9 mm) ± 1/32" (0.8 mm)
Width, standard	4' (1219 mm) ± 1/8" (3 mm)	4' (1219 mm) ± 1/8" (3 mm)	4' (1219 mm) ± 1/8" (3 mm)
Length, standard	4' (1219 mm) & 8' (2438 mm) ± 1/4" (6.4 mm)	4' (1219 mm) & 8' (2438 mm) ± 1/4" (6.4 mm)	4' (1219 mm) & 8' (2438 mm) ± 1/4" (6.4 mm)
Weight nominal, lbs./sq. ft. (Kg/m <sup>2</sup> ) <sup>7</sup>	1.2 (5.9)	2.0 (9.8)	2.5 (12.2)
Surfacing	Fiberglass mat with	Fiberglass mat with	Fiberglass mat with
	non-asphaltic coating	non-asphaltic coating	non-asphaltic coating
Flexural Strength <sup>1</sup> , parallel, lbf. min. (N)	≥40 (178)	≥80 (356)	≥100 (444)
Flute Spanability <sup>2</sup>	2-5/8" (66.7 mm)	5" (127 mm)	8" (203 mm)
Permeance <sup>3</sup> , Perms (ng/Pa • S • m <sup>2</sup> )	>30 (>1710)	>23 (>1300)	>17 (>970)
R Value <sup>4</sup> , ft <sup>2</sup> •°F•hr/BTU (m <sup>2</sup> •K/W)	.28	.56	.67
Linear Variation with Change in Temp.,			
in/in/°F (mm/mm/°C)	8.5x10 <sup>-6</sup> (15.3x10 <sup>-6</sup> )	8.5x10 <sup>-6</sup> (15.3x10 <sup>-6</sup> )	8.5x10 <sup>-6</sup> (15.3x10 <sup>-6</sup> )
Linear Variation with Change in			
Moisture	6.25x10 <sup>-6</sup>	6.25x10 <sup>-6</sup>	6.25x10 <sup>-6</sup>
Water Absorption <sup>5</sup> , % max	5.0	5.0	5.0
Compressive Strength <sup>6</sup> , psi nominal	900	900	900
Surface Water Absorption, grams, nominal <sup>1</sup>	1.0	1.0	1.0
Flame Spread, Smoke Developed			
(ASTM E84, UL 723, CAN/ULC-S102)	0/0	0/0	0/0
Fire Classification	UL certified	UL certified	UL certified
	FM Approvals	FM Approvals	FM Approvals
	See page 4	See page 4	See page 4
Bending Radius	4' (1219 mm)	6' (1829 mm)	8' (2438 mm)

<sup>&</sup>lt;sup>1</sup> Tested in accordance with ASTM C473, method B.

MOLD RESISTANCE. When tested, as manufactured, in accordance with ASTM D3273, DensDeck® Roof Boards have scored a 10, the highest level of performance for mold resistance under the ASTM D3273 test method. The score of 10, in the ASTM D3273 test, indicates no mold growth in a 4-week controlled laboratory test. The mold resistance of any building product when used in actual job site conditions may not produce the same results as were achieved in the controlled, laboratory setting. No material can be considered mold proof. For additional information, go to www.buildgp.com/safetyinfo.

<sup>&</sup>lt;sup>2</sup> Tested in accordance with ASTM E661.

<sup>&</sup>lt;sup>3</sup> Tested in accordance with ASTM E96 (dry cup method).

<sup>&</sup>lt;sup>4</sup> Tested in accordance with ASTM C518 (heat flow meter).

<sup>&</sup>lt;sup>5</sup> Specified values per ASTM C1177.

<sup>&</sup>lt;sup>6</sup> Tested in accordance with ASTM C473.

<sup>&</sup>lt;sup>7</sup> Represents approximate weight for design and shipping purposes. Actual weight may vary based on manufacturing location and other factors.



#### **Recommendations and Limitations for Use**

The following recommendations and limitations together with the delivery, storage, handling and other guidelines contained in this guide are given to help assure satisfactory performance from DensDeck® Roof Boards. Failure to adhere to such recommendations and limitations may void the limited warranty provided by Georgia-Pacific Gypsum for such product. DensDeck® Prime Roof Boards (1/2" and 5/8" only) are backed with a limited warranty for up to 90 days of exposure to normal weather conditions when applied **vertically** on parapet walls. For additional details and warranty information for DensDeck Roof Boards, please go to www.DensDeck.com.

Georgia-Pacific Gypsum does not warrant and does not provide specifications or instructions for any specific assembly or system utilizing DensDeck Roof Boards or any component in such assemblies or systems other than DensDeck Roof Boards. Any references to assemblies or systems are for illustration or general information only. Consult with the appropriate system manufacturer and/or design authority for system specifications and instructions. In case of conflicting recommendations, system manufacturers and/or design authority's should prevail.

#### Design

DensDeck Roof Boards are manufactured to act with a properly designed roof system following good roofing practices. The actual use of DensDeck Roof Boards as a roofing component in any system or assembly is the responsibility of the roofing system's designing authority. Georgia-Pacific Gypsum does not offer roofing system design services and neither warrants, nor is responsible for, any systems or assemblies utilizing DensDeck Roof Boards or any component in such systems or assemblies other than DensDeck Roof Boards.

The need for a separator sheet between the DensDeck Roof Boards and the roofing membrane must be determined by the roof membrane manufacturer or roofing system designer.

Confirm any priming requirements of DensDeck Roof Boards with membrane manufacturer.

The entry of water vapor and its subsequent condensation can be detrimental to a roof's performance, including the performance of DensDeck Roof Boards. Vapor barriers can be used to control migration of water vapor into the roof system. Determining the need for a vapor barrier, its compatibility with other materials, such as structural concrete decks, and the details of its construction is the responsibility of the designer.

#### **Application**

When applying solvent-based adhesives or primers, allow sufficient time for the solvent to flash off to avoid damage to roofing components.

DensDeck and DensDeck Prime Roof Boards should not be subjected to abnormal or excessive loads or foot traffic, such as, but not limited to, use on plaza decks or under steel-wheeled equipment that may fracture or damage the panels. Provide suitable roofing system protection when required.

For hot mopping asphalt or coal tar directly to DensDeck Prime Roof Board, follow the manufacturer's recommended system application temperature guidelines and good roofing practices.

DensDeck Prime Roof Board is the preferred substrate for torch application. However, the product must be dry prior to commencing installation of torch application.

- Ensure product is dry. Ensure proper torching technique.
- Limit the heat to the roof board. Maintain a majority of the torch flame directly on the roll.
- When torching to DensDeck Prime Roof Boards, field priming should not be required.

#### Installation

Apply only as many DensDeck Roof Boards as can be covered by a roof membrane system in the same day.

DensDeck® Roof Boards of any thickness do not require gapping. Board edges and ends should be butted tightly together. When installed on a structural metal deck, edge joints should be located on and parallel to top flutes, so that edges are supported.

Independent evaluations have demonstrated that hot mopping to DensDeck products is an acceptable method of bonding membranes. However, the product must be dry prior to commencing installation of hot asphalt application, with free moisture content less than 1% using a moisture meter that has been set to the gypsum scale.

- When using DensDeck® or DensDeck® Prime Roof Boards, Georgia-Pacific Gypsum recommends maximum asphalt
  application temperatures of 425°F (218°C) to 450°F (232°C). Application temperatures above these recommended
  temperatures may adversely affect roof system performance. Consult and follow roofing system manufacturer's
  specifications for full mopping applications and temperature requirements.
- Follow accepted roofing industry guidelines for full mopping applications such as EVT temperature guidelines, brooming and proper application rates of asphalt.



DensDeck Prime may be flood mopped to a substrate followed by a flood mopped application of membrane using these guidelines:

- DensDeck Prime Roof Boards and substrate must be dry.
- Asphalt used to install DensDeck Prime should be allowed to cool prior to mopping base sheet to top of DensDeck boards.
- Allow base ply to cool before mopping additional plies or cap sheet to limit the amount of direct heat that is applied to boards.

#### **Moisture Management**

Conditions beyond the control of Georgia-Pacific Gypsum, such as weather conditions, dew, leaks, application temperatures and techniques may cause adverse effects with roofing systems. All components used in roofing systems, including DensDeck® Roof Boards, must be protected from exposure to moisture before, during and after installation. Although DensDeck Roof Boards are engineered with fiberglass facings and high density gypsum cores, the presence of moisture can have a detrimental effect on the performance of the product and the installation of roofing membranes.

To ensure that the DensDeck Roof Boards remain dry prior to installation, the materials must be properly handled upon receipt. Remove any plastic packaging from all DensDeck products immediately upon receipt of delivery. Failure to remove plastic packaging may result in entrapment of condensation or moisture, which may cause application problems that are not the responsibility of Georgia-Pacific Gypsum.

Any protective, plastic factory packaging that is used to wrap DensDeck Roof Boards for shipment is intended to provide temporary protection from moisture exposure during transit only and is not intended to provide protection during storage after delivery.

DensDeck products stored outside must be stored level and off the ground and protected by a waterproof covering. Provide means for air circulation around and under stored bundles of DensDeck Roof Boards. Use adequate supports to keep the bundles flat, level and dry.

Moisture can cause blisters to form during hot mopping or torching to any substrate. Because DensDeck Roof Boards are relatively dense, any excess moisture will typically vaporize and travel upward into the interface between the membrane and substrate rather than dissipating within the board. In fully adhered single ply or cold mastic bitumen systems, the evaporation of solvents may be restricted and may cause solvent blisters.

Moisture accumulation may also adversely affect the structural stability or bond of roofing system components, including DensDeck Roof Boards, and may significantly decrease wind uplift and vertical pull resistance in the system or assembly. DensDeck Roof Boards exposed to moisture may need to be evaluated for structural stability to assure wind uplift performance.

Care should also be taken during installation to avoid the accumulation of moisture in the system. DensDeck Roof Boards must be covered the same day as installed. Avoid application of DensDeck Roof Boards during rain, heavy fog and any other conditions that may deposit moisture on the surface, and avoid the overuse of non-vented, direct-fired heaters during winter months. When roofing systems are installed on new poured concrete or light weight concrete decks or when re-roofing over an existing concrete deck, a vapor barrier should be installed above the concrete to limit the migration of water from the concrete into the roof assembly. Always consult the roofing system manufacturer or design authority for specific instructions for applying other products to DensDeck Roof Boards.

Finally, care must be taken after installation to avoid and properly manage leaks and other water accumulation. Moisture vapor movement by convection must be eliminated, and the flow of water by gravity through imperfections in the roof system must be controlled. After a leak has occurred, no condensation on the upper surface of the system should be tolerated, and the water introduced by the leak must be dissipated to the building interior in a minimum amount of time.

## High-Performance Gypsum Products from Georgia-Pacific

Dana Da als®	Fibergless mat year board used as the ideal thorough borier and as use board to improve resistance to used will be at the fire and
DensDeck® Roof Board	Fiberglass mat roof board used as the ideal thermal barrier and cover board to improve resistance to wind uplift, hail, foot traffic, fire and mold in a broad range of commercial roofing applications. Look for DensDeck Prime and DensDeck DuraGuard Roof Boards, too.
DensGlass® Sheathing	The original and universal standard of exterior gypsum sheathing offers superior weather resistance, with a 12-month limited warranty against delamination or deterioration during exposure to normal weather conditions. Look for the familiar GOLD color. GREENGUARD listed for microbial resistance.
DensGlass® Shaftliner	These specially-designed panels are perfect for moisture-prone vertical or horizontal shafts, interior stairwells and area separation wall assemblies. 12-month limited warranty against delamination or deterioration during exposure to normal weather conditions. GREENGUARD listed for microbial resistance.
DensArmor Plus® Interior Panel	High-performance interior panel accelerates scheduling because it can be installed before the building is dried-in. A 12-month limited warranty against delamination or deterioration during exposure to normal weather conditions. GREENGUARD and GREENGUARD Gold certified for low VOC emissions. Listed in CHPS® High Performance Product Database as a low emitting product. GREENGUARD listed for microbial resistance.
DensArmor Plus® Abuse-Resistant Interior Panel	With the same benefits as the DensArmor Plus® Interior Panel, these also offer added resistance to scuffs, abrasions and surface indentations; ideal for healthcare facilities and schools. GREENGUARD and GREENGUARD Gold certified for low VOC emissions. Listed in CHPS® High Performance Product Database as a low emitting product. GREENGUARD listed for microbial resistance.
DensArmor Plus® Impact-Resistant Interior Panel	With even greater durability than abuse-resistant panels, these have an embedded impact-resistant mesh for the ultimate resistance in high traffic areas; ideal for healthcare facilities, schools and correctional institutions. GREENGUARD and GREENGUARD Gold certified for low VOC emissions. Listed in CHPS® High Performance Product Database as a low emitting product. GREENGUARD listed for microbial resistance.
DensShield® Tile Backer	Acrylic-coated tile backer stops moisture at the surface. Lightweight and strong, they are built for speed on the job site. Conforms to requirements of 2012 IBC/IRC Code. GREENGUARD listed for microbial resistance.
ToughRock® Gypsum Board	Paper-faced line of gypsum panels for a variety of applications including interior wall and ceiling applications, abuse-resistant boards, and panels for use in fire-rated assemblies. ToughRock products are GREENGUARD and GREENGUARD Gold certified for low VOC emissions. Listed in CHPS® High Performance Product Database as a low emitting product.
ToughRock® Mold-Guard™ Gypsum Board	ToughRock Mold-Guard Gypsum Board products have enhanced mold resistance in comparison to regular ToughRock® Gypsum Boards. They are GREENGUARD and GREENGUARD Gold Certified for low VOC emissions and are listed in the CHPS® High Performance Product Database as a low emitting product. The ToughRock Mold-Guard Gypsum Board is also listed as GREENGUARD microbial resistant.
DensElement™ Barrier System	DensElement Barrier System delivers the same advantages of DensGlass Sheathing while incorporating AquaKOR™ Technology, a water barrier system that maintains high vapor permeability mitigating the risk of moisture in the wall cavity. With this innovation built into its



U.S.A. Georgia-Pacific Gypsum CANADA Georgia-Pacific Canada LP

#### **SALES INFORMATION AND ORDER PLACEMENT**

1-800-824-7503 U.S.A. West: Midwest: 1-800-876-4746 South Central: 1-800-231-6060 Southeast: 1-800-327-2344 1-800-947-4497 Northeast:

CANADA Canada Toll Free: 1-800-387-6823 Quebec Toll Free: 1-800-361-0486

#### **TECHNICAL HOTLINE**

U.S.A. and Canada: 1-800-225-6119



#### TRADEMARKS -

core, DensElement eliminates the need for additional barrier (WRB-AB) saving time, labor and materials.

Unless otherwise noted, all trademarks are owned by or licensed to Georgia-Pacific Gypsum. LEED, USGBC and related logo are trademarks owned by the U.S. Green Building Council and are used by permission. CHPS is a trademark owned by Collaborative for High Performance Schools Inc. MICROSOFT is a registered trademark of Microsoft Corporation. MASTERSPEC is a registered trademark of The American Institute of Architects, REVIT is a registered trademark of AutoDesk, Inc. RoofNav is a registered mark of FM Approvals LLC.

#### **WARRANTIES, REMEDIES** AND TERMS OF SALE -

For current warranty information, please go to www.buildgp.com/warranties and select the applicable product. All sales by Georgia-Pacific are subject to our Terms of Sale available at www.buildgp.com/tc.

#### **UPDATES AND CURRENT** INFORMATION -

The information in this document may change without notice. Visit our website at www.gpgypsum.com for updates and current information.

**CAUTION:** For product fire, safety and use information, go to buildgp.com/safetyinfo or call 1-800-225-6119.

#### **HANDLING AND USE -**

CAUTION: This product contains fiberglass facings which may cause skin irritation. Dust and fibers produced during the handling and installation of the product may cause skin, eye and respiratory tract irritation. Avoid breathing dust and minimize contact with skin and eyes. Wear long sleeve shirts, long pants and eye protection. Always maintain adequate ventilation. Use a dust mask or NIOSH/ MSHA approved respirator as appropriate in dusty or poorly ventilated areas.

#### **FIRE SAFETY CAUTION –**

Passing a fire test in a controlled laboratory setting and/or certifying or labeling a product as having a onehour, two-hour, or any other fire resistance or protection rating and, therefore, as acceptable for use in certain fire rated assemblies/systems, does not mean that either a particular assembly/system incorporating the product, or any given piece of the product itself, will necessarily provide one-hour fire resistance, twohour fire resistance, or any other specified fire resistance or protection in an actual fire. In the event of an actual fire. you should immediately take any and all actions necessary for your safety and the safety of others without regard for any fire rating of any product or assembly/system.